



ESDP020806V12E0

Description

This specification is applied to protect sensitive electronic circuits from the threat of electrostatic discharge (ESD). The function meets with the requirement of IEC61000-4-2 specification. The extreme low capacitance is suit for HDMI ESD protection application. According to the special property of device, we recommend not to use on such application as: DC/AC power line.

Features

- u RoHS compliant, Lead-Free
- Protection against ESD voltages and currents (IEC 61000-4-2 Level 4)
- Extremely quick response time (<1ns) present ideal ESD protection

LVDS

MDDI

DVI

RGB

u

u

u

u

- u Extremely low capacitance (0.1pF typical)
- u Extremely low leakage current
- u Surface mount device
- **u** Zero signal distortion

Applications

USB3.0

Display port

HDMI

DVI

MIPI

u

u

u

u

u

Product Model

u Digital Video Equipment

Equivalent Circuits

- u Mobil Phone
- u GPS Antenna
- u Bluetooth Communication Equipment

1/04

6

¥

¥

1/01

NC

5

2

GND

1/03

4

¥

¥

3

1/02

Marking

Electrical Characteristics

Characteristic	Value
Rate Voltage V _{DC} (Max)	12V
Leakage Current I∟ (Max) (@12VDC)	0.01µA
Trigger Voltage V _T	300V Typical
Clamping Voltage V _c	30V Typical
Capacitance, @1MHz C _P	0.1pF Typical
Response Time	<1ns
ESD Voltage Capability, IEC61000-4-2 Contact Discharge Mode	8KV
ESD Voltage Capability, IEC61000-4-2 Air Discharge Mode	15KV
ESD Withstand Pulses	1000 Typical

Rate Voltage – I_L measurement Rate Voltage

 V_{T} - Measurement by using Transmission Line Pulse (TLP)

V_P - The Peak voltage value shall be measured under the following conditions. ESD test conditions:IEC61000-4-2, 8KV contact discharge

Vc - Measurement by using Transmission Line Pulse (TLP)

C_P - Device Capacitance measured with 1Vrms

SOCAY Electronics Co., Ltd.

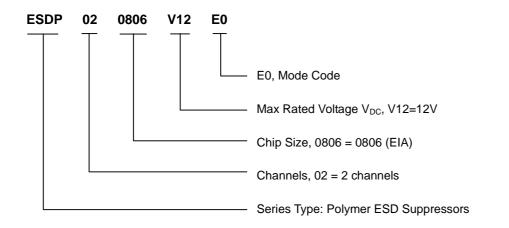




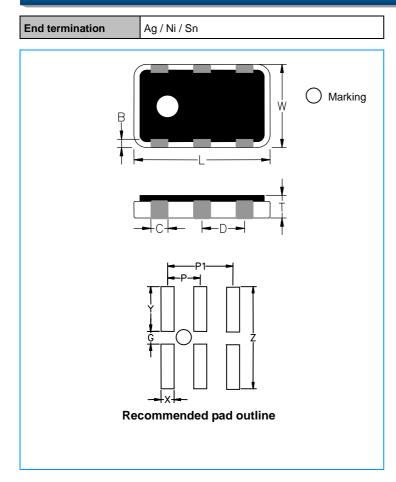
ESD Array

ESDP020806V12E0

Explanation of Part Number



Construction & Dimensions Unit: mm



Symbol	Spec.
L	2.00±0.10
w	1.60±0.10
т	0.55±0.10
В	0.30±0.15
С	0.30±0.15
D	0.65±0.10
Р	0.65
P1	1.30
х	0.30
Y	0.90
Z	2.50
G	0.70

Overcoat color: Block

SOCAY Electronics Co., Ltd.



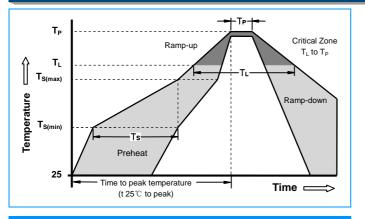
ESD Array

ESDP020806V12E0



Parameter		Value	Unit
Operating Temperature		-55 to +125	°C
Storage Temperature		55 to +125	°C
Taping Package Storage Condition	Storage Temperature	5 to 40	°C
	Relative Humidity	<65	%RH
	Storage Time	12 Max	Month

Soldering Parameters



Precaution for soldering

Note that this product will be easily damaged by rapid heating, rapid cooling or local heating.

Do not give heat shock over 100°C in the process of soldering. We recommend to take preheating and gradual cooling

Soldering gun procedure

Note the follows, in case of using solder gun for replacement.1) The tip temperature must be less than 280 for the period within 3 seconds by using soldering gun under 30W2) The soldering gun tip shall not touch this product directly.

Soldering volume

Note that excess of soldering volume will easily get crack the body of this product.

Reflow Condition		Pb free assembly
	-Temperature Min (T _{s(min)})	+150°C
Pre Heat	-Temperature Max (T _{s(max)})	+200°C
	-Time (min to max) (T _s)	60 -180 Seconds
Average ra to peak	amp up rate (Liquidus Temp T _L)	3°C/Second Max
T _{S(max)} to T _L - Ramp-up Rate		3°C/Second Max
Reflow	- Temperature (T∟) (Liquidus)	+217°C
	- Time (min to max) (T_L)	60 -150 Seconds
Peak Tem	perature (T _P)	260 +0/-5°C
Time within 5°C of actual peak Temperature (T _P)		20-40 Seconds
Ramp-down Rate		6°C/Second Max
Time 25°C to peak Temperature (T _P)		8 minutes Max

@SOCAY Electronics Co., Ltd. 2013 Specifications are subject to change without notice. Please refer to www.socay.com for current information.

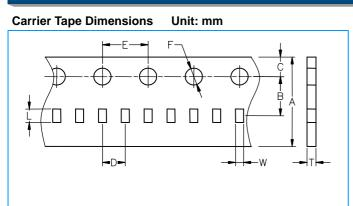






ESDP020806V12E0

Packaging Information

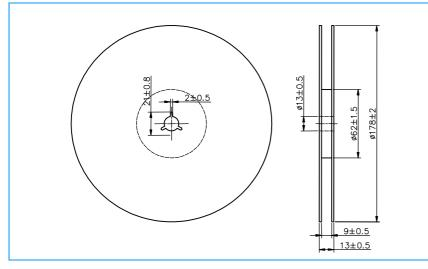


Symbol	Spec.
Α	8.00±0.30
В	3.50±0.05
С	1.75±0.10
D	2.00±0.05
E	4.00±0.10
F	1.50±0.10
L	2.22±0.10
w	1.82±0.10
т	0.75±0.05

Packaging method

- Products shall be heat-sealed in the chip pocket, spacing pitch 2-mm of paper carrier tape with cover tape, and carrier tape shall be reeled to the reel.
- Tape material to be paper.
- Cover Tape adhesion to be 35±25 grams.

Taping Reel Dimensions Unit: mm



Quantity of products in the taping package

Standard Quantity	5000PCS / Reel
Shipping quantity is a multiple of standard quantity	

Taping Specifications

There Shall be the portion having no product in both the head and the end of taping, and there shall be the cover tape in the heat of taping.

SOCAY Electronics Co., Ltd.



B HF RoHS

ESDP020806V12E0

HDMI Interface Application

HDMI Block Diagram

